

LP-GTR-D Series

- DC Pass Multi-Strike Design
- Replaceable Gas Tube
- Broadband Bidirectional Design
- Excellent IL/RL Performance Over the Entire Operating Frequency Band
- Fully Weatherized Housing
- Solid Brass Construction for Durability and Long Life
- Includes Universal Right Angle Bracket Adaptor





Australian Representatives ROJONE, PTY LTD.

> Tel: 02 9829 1555 E: sales@rojone.com.au www.rojone.com.au





Lightning and Surge Protection for The 21st CenturyTM

The Times -Protect™ LP-GTR-D series is an exceptional broadband DC pass design for lightning protection applications requiring DC power to be supplied to the electronics. Offering outstanding surge performance the LP-GTR-D series is the perfect protection solution for distributed antenna systems, tower mounted amplifiers, GPS systems and other applications requiring DC pass circuitry. These devices exhibit outstanding RF performance with high surge current handling characteristics and cover a broad range of power handling requirements from 50 to 550 watts. Its fully weatherized housing meeting IP67 standard allows for outdoor as well as indoor installation. The 716 DIN connector types can be used from DC through 2500MHz.

LP-GTR-D Series:

• LP-GTR-DFF (90Vdc/50W) • LP-GTR-DFF-23 (230Vdc/210W) • LP-GTR-DFF-35 (350Vdc/550W)

716 DIN Female connectors on both sides - bidirectional

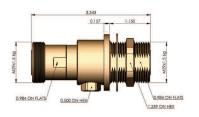
• LP-GTR-DFM (90Vdc/50W) • LP-GTR-DFM-23 (230Vdc/210W) • LP-GTR-DFM-35 (350Vdc/550W)

716 DIN Male connector on one side & 716 DIN Female

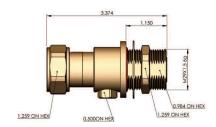
connector on the other side - bidirectional

Times-ProtectTM

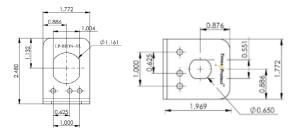
Specifications



- LP-GTR-DFF
- LP-GTR-DFF-23
- LP-GTR-DFF-35 DC Pass DIN Type F/F



- LP-GTR-DFM
- LP-GTR-DFM-23
- LP-GTR-DFM-35
 DC Pass DIN Type F/M



• Universal Right Angle Bracket Adaptor

Electrical Specifications					
Impedance		50 Ω			
Frequency Range		DC-2500 MHz			
VSWR/Return Loss		< 1.08:1 / <-28dB (DC to 1000MHz) < 1.1:1 / <-26dB (1000 to 2500MHz)			
Insertion Loss		< 0.1dB (DC-1000MHz) < 0.2dB (1000-2500MHz)			
Maximum Surge Current		20kA multiple (8x20µs wave-form)			
Part Number: LP-GTR-	DFF/DFM	DFF-23/DFM-23	DFF-35/DFM-35		
Impulse Sparkover	500V (1kV/μs)	700V (1kV/μs)	800(1kV/µs)		
Turn-on	90Vdc	230Vdc	350Vdc		
Average Power	50 Watts	210 Watts	550 Watts		
Protection Circuit	DC Pass				

1 Totootion onoun		D0 1 000		
Mechanical / Environmental Specifications				
Temp Range Storage/Operating		-40°C - +85°C		
Weatherization		IEC 60068 40/085/21 & IP 67		
Thermal Shock		US MIL-STD 202, Meth.107,Cond.B		
Vibration		US MIL-STD 202, Meth.204,Cond.B		
Shock		US MIL-STD 202, Meth.213,Cond.I		
RoHS Compliant		Yes		
Wear/Mating Cycles		500 minimum		
Recommended Coupling Nut Torque		220 to 300 lb-in		

Material Specifications				
Component	Material	Plating		
Body	Brass	White Bronze		
Inner Conductor Male	Brass	Silver		
Inner Conductor Female	Phosphor Bronze	Silver		
Washer	Brass	White Bronze		
Coupling Nut	Brass	White Bronze		
Insulator	TPX			
0-Ring	Silicone Rubber			







World Headquarters: 358 Hall Avenue, Wallingford, CT 06492 • Tel: 203-949-8400, 1-800-867-2629 • Fax: 203-949-8423 International Sales: 4 School Brae, Dysart, Kirkcaldy, Fife, Scotland KY1 2XB UK • Tel: +44(0)1592655428 China Sales: No. 318 Yuan Shan Road, Shanghai 201108 China • Tel: 86-21-51761234 • Fax: 86-21-64424098 www.timesmicrowave.com

© 2010, Times Microwave Systems, Wallingford, CT 06492

LP-GTRD-3 9/10

^{*}All dimensions shown in inches